The Complete Guide to Full Coverage Cross Stitch Patterns - Unleash Your Creativity!

Are you a passionate cross-stitcher looking for your next project? Or perhaps you're new to the art of cross stitch and eager to learn more? Whatever your experience level, full coverage cross stitch patterns are the perfect way to unleash your creativity and create stunning works of art. In this comprehensive guide, we'll dive into the world of full coverage cross stitch patterns, exploring their benefits, techniques, and providing tips on how to choose the best patterns for your skill level and taste.

What are Full Coverage Cross Stitch Patterns?

Full coverage cross stitch patterns, as the name suggests, cover the entire fabric with stitches, leaving no empty spaces or gaps. Unlike traditional patterns, full coverage patterns often depict intricate and detailed designs, providing a challenge for stitchers and resulting in breathtaking finished pieces.

The Benefits of Full Coverage Cross Stitch Patterns

Embarking on a full coverage cross stitch project offers numerous advantages that make it a popular choice among stitchers. Firstly, these patterns allow enthusiasts to create stunning, highly-detailed pieces that closely resemble the original image. Whether it's a landscape, a portrait, or an animal, the level of detail in full coverage patterns is unparalleled.

Love Shines Through: A Full Coverage Cross-

Stitch Pattern by Ardith Design([Print Replica] Kindle Edition)

★ ★ ★ ★ 5 out of 5
Language : English
File size : 19737 KB



Lending : Enabled

Screen Reader : Supported

Print length : 199 pages



Next, full coverage cross stitch patterns provide a deep sense of satisfaction and accomplishment. Watching the image come to life stitch by stitch is incredibly rewarding, and completing a full coverage project can be a source of immense pride.

Furthermore, full coverage patterns require intense focus and attention to detail, making them an ideal activity for those seeking a meditative or stress-relieving hobby. Engaging in cross stitch has been shown to lower stress levels, improve cognitive function, and even promote mindfulness.

Techniques for Tackling Full Coverage Patterns

While full coverage cross stitch patterns may seem intimidating at first, with the right approach and these helpful techniques, you'll be well on your way to stitching your masterpiece!

1. Choose the Right Fabric:

The fabric you choose plays a crucial role in the outcome of your full coverage project. Opt for a fabric with a higher thread count to ensure greater detail and

clarity in your stitches. Aida fabric with a count of 18 or 22 is usually recommended for full coverage patterns.

2. Grid Your Fabric:

Creating a grid on your fabric using a water-soluble pen or fishing line can help you stay on track and prevent mistakes. The grid acts as a guide, ensuring that every stitch is in the correct place.

3. Organize Your Threads:

With full coverage patterns containing numerous colors, keeping your threads organized is essential. Invest in a thread organizer or use labeled bobbins to easily identify and access each color as you stitch.

4. Start from the Center:

Beginning stitching from the center of your pattern allows for better symmetry and balance in your finished piece. Use the middle point of the pattern as your starting point and work your way outwards.

Choosing the Perfect Full Coverage Cross Stitch Pattern

Now that you're equipped with the knowledge and techniques to tackle full coverage patterns, it's time to choose the perfect one for you. With countless options available, consider the following factors to make an informed decision:

1. Skill Level:

Full coverage patterns vary in complexity, so it's important to choose one that matches your skill level. Beginners may want to start with simpler designs, while experienced stitchers can challenge themselves with more intricate patterns.

2. Personal Interest:

Find a pattern that resonates with you and reflects your interests. Whether it's a floral design, a famous artwork, or a scenic landscape, stitching something you're passionate about will keep you motivated throughout the project.

3. Size and Dimensions:

Consider the size of the pattern and the dimensions of the finished piece. Full coverage projects can be time-consuming, so be sure to choose a size that fits your commitment level and available time.

Full coverage cross stitch patterns offer a captivating and rewarding experience for stitchers of all levels. With their intricate designs and attention to detail, these patterns allow you to bring beautiful artwork to life. By following the provided techniques and considering your personal preferences, you'll be well on your way to completing a full coverage masterpiece that will impress and inspire others.



Love Shines Through: A Full Coverage Cross-Stitch Pattern by Ardith Design([Print Replica] Kindle Edition)

★★★★★ 5 out of 5

Language : English

File size : 19737 KB

Lending : Enabled


Screen Reader : Supported

Print length : 199 pages



This is a counted cross-stitch full coverage pattern featuring a vibrant and etherial watercolor painting of a blooming heart lifting off towards the sun. The cover of the book shows the original watercolor art. In this pattern you will see the computer generated view of the completed cross stitched art piece. Important

information regarding this fun modern needlework chart: 342 stitches wide. 462 stitches high. 227 colors. 81 Page Black and White Symbol Chart. 158,004 total stitches. Charted for DMC embroidery floss. Floss Grid area is 40 x 50 per page with a two symbol overlap for readability. Design Size on 25 count fabric is 13.7 x 18.5 inches (34.8 cm x 47 cm). The pattern spans 81 pages. The back of the chart is the floss color key with unique black and white symbols. The floss key gives the length of floss required to stitch this piece on 25 count fabric, the number of stitches per color, the DMC floss number and name, and each color's unique symbol. This pattern is comprised of full cross stitches. This pattern does not contain any backstitching, fractional stitches, or partial stitches. The entire pattern and key spans 90+ pages.




The Most Insightful and Liberating Experiences Found in Very Short Introductions

When it comes to expanding our knowledge and exploring new concepts, Very Short s (VSIs) have proven to be an invaluable resource. These compact books are packed with...




Dax To The Max Imagination: Unlock the Power of Creativity!

Welcome to the world of Dax To The Max Imagination, where creativity knows no bounds! If you're looking to unlock your creative potential, dive into a realm...



The Hidden Case of Ewan Forbes: Uncovering the Mystery Behind an Enigmatic Figure

Ewan Forbes: a name that sends shivers down the spine of those who have heard of him. Yet, despite the intrigue and the countless rumors...




When Newport Beat New Zealand: A Historic Rugby Upset

The rivalry between Newport and New Zealand in the world of rugby is well known and deeply rooted in history. The All Blacks have long been considered one of the most...



The Soul of an Astronomer: Women of Spirit

Astronomy, the study of celestial objects and phenomena, has fascinated human beings for centuries. It has allowed us to explore the vastness of the universe and...



The Military Origins Of The Republic 1763-1789

When we think about the birth of the United States, it is often images of the Founding Fathers, the Declaration of Independence, and the Revolutionary War that come to...



RPO System for 10 and 11 Personnel: Durell Fain

When it comes to offensive strategies in football, one name that stands out is Durell Fain. Fain is renowned for his innovative and successful RPO...



Madness: The Ten Most Memorable NCAA Basketball Finals

College basketball fans eagerly await the annual NCAA Basketball Tournament, lovingly referred to as "March Madness," where the best teams compete for dominance on the court...